


Altrove

Modern Exteriors : Stylish Kitchens : Designer Bathrooms : Comtemporary Living : Fixtures & Finishes Schedule





Modern Exteriors

- 1. Brick veneer
- 2. Powder coated aluminium windows with roller blinds
- 3. Stained hinged front door
- 4. Garden bed with basic planting and turf
- 5. LED external wall light


- 6. Lightweight painted cladding
- 7. Slatted fencing
- 8. Powder coated aluminium screening
- 9. Letterbox
- 10. Feature concrete block wall



•01•

WELL STYLED WELL DESIGNED

Kitchen



- **1.** 600 x 600mm floor tiling throughout living areas
- 2. 20mm reconstituted stone benchtop
- **3.** 1.5 bowl under mount sink with chrome sink mixer
- 4. Timber-look laminate feature joinery
- **5.** Overhead cupboards for extra storage
- **6.** Window or tiled splashback (dependent on lot)
- 7. 600mm European-style stainless steel4 burner cooktop
- **8.** 600mm European-style stainless steel undermount rangehood

. 03 .

- 9. LED downlights
- 10. Ceiling-mounted pendant hanging lights

.....

- **11.** Convenient nook to island bench to neatly store stools (stools not included)
- **12.** Additional storage under stairs


Not shown:

600mm European-style stainless steel built-in oven

600mm European-style stainless steel door dishwasher

European-style stainless steel microwave and trim kit





- 1. 300 x 300mm floor tiles
- 2. Designer toilet suite
- 3. White acrylic bath
- **4.** 20mm reconstituted stone benchtop
- 5. White polypaint cabinet
- 6. Basin with chrome finish single lever mixer
- Semi-frameless glass shower screen with pivot door (if indicated)
- 8. Chrome finish shower mixer

- 9. Wall hung mirror
- 10. LED downlights
- 11. Toilet roll holder
- 12. Adjustable shower rail with chrome finish

.....


13. Chrome finish shower shelf

Not shown:

.04.

Single robe hook and Single towel rail

Open Plan Living



- 1. 600 x 600mm tiled floor throughout living areas
- 2. LED downlights
- 3. Ceiling-mounted pendant hanging lights
- 4. Tiled alfresco area

- 5. Additional under stair storage
- 6. Modern slatted pergola
- Skylight

Fixtures, Fittings & Finishes Schedule

General

Design	Combination of brick veneer and lightweight construction Termite protection to Australian Standards
Energy Rating	Batts and sisalation foil to walls and batts to ceilings Foil wrapping and insulation to external walls
Heating/Cooling	Reverse-cycle split system heating/cooling to living and main bedroom
Windows	Powder coated aluminium with keyed alike window locks and keyed locks to all external patio sliding doors Flyscreens on select windows only
Front Entry Door	Stained hinged front door
External Doors	Weather seals to be provided to external doors
Hot Water Unit	Continuous flow instantaneous gas hot water unit
Rainwater Tank	Poly tank with pump facilitating rain water harvesting
Ceiling Height	2600mm approximately to ground floor 2400mm approximately to first floor

Interior Finishes

Tittel tol I titteltee	
	Bathroom and Ensuite – board with low sheen (paint finish)
	All other rooms - plasterboard with low sheen (paint finish)
Walls/Ceilings	Ceilings – plasterboard with flat paint finish in ceiling white
	Cornice – cove cornice
	Architrave and skirting – MDF in semi-gloss enamel painted finish
Internal Doors	High flush panel door in semi-gloss enamel painted finish
	Internal - lever door handles in satin chrome finish with fixed latches
Door Furniture	Bathroom/Ensuite/WC - privacy lever handles in satin chrome finish
	Entry door – chrome finish pull handle, ball catch and double cylinder deadbolt
	Bedrooms, stairs and upstairs hallway – carpet with underlay
Floor Coverings	Bathroom, living areas and kitchen – tiling

Kitchen

Cabinets	External - laminated cabinets and cabinet doors	
Cabillets	Internal – melamine carcass and shelves	
Dwallera	Cutlery tray to top drawer	
Drawers	Soft close drawers and cupboards in kitchen & bathrooms	
Benchtops	20mm reconstituted stone – non-waterfall	
	Tiled	
Splashback	Window (where applicable – only in certain townhomes)	
Sink	1.5 bowl undermount sink	
Tapware	Chrome sink mixer	
	600mm European-style stainless steel built-in oven	
Appliances	600mm European-style stainless steel 4 burner cooktop	
	600mm European-style stainless steel undermount rangehood	
	600mm European-style stainless steel door dishwasher	
	Matching microwave and trim kit	

•0

Laundry

Trough	Metal cabinet with stainless steel bowl
Tapware	Mixer tap Washing machine taps
Splashback	Tiles

Bathroom / Ensuite

Vanity	20mm reconstituted stone top Basin – vitreous china Cabinet – polypaint external, melamine internal
Mirror	Wall hung mirror
Shower Screen	Glass, silver semi-frameless
Toilet Suite	White vitreous china cistern and pan
Bath	White acrylic (where applicable)
Tapware	Chrome extended basin mixer Chrome wall bath spout with wall mixer Chrome shower rail with wall mixer & shower head
Walls	Full height tiling to all showers and some bath areas where applicable Tile skirting to other walls and bath areas
Other	Chrome single/double towel rail (dependent on townhome) Chrome toilet roll holder Chrome shower shelf Robe hook behind door

Powder Room

Vanity	Wall basin Chrome bottle trap
Toilet Suite	White vitreous china cistern and pan
Tapware	Hand basin mixer
Tiling	Tiled splashback
Other	Towel holder

Bedroom 1

Robe Doors	No doors to walk-in robes
Walk-III Nobe	hanging space
Walk-in Robe	Drawer unit, adjustable shelves and two sections of

Bedrooms 2, 3 and 4


Robe	Floor to ceiling built-in robes Adjustable shelves and two sections of hanging space (where applicable)
Robe Doors	Floor-to-ceiling sliding mirrored doors (where applicable)

Electrical

Electrical	
Double Power Points	Bedrooms x 2 Living areas x 3 Kitchen x 3 Wet areas x 1
Single Power Points	Microwave space x 1 Rangehood x 1 Fridge space x 1 Dishwasher x 1 Garage x 1
Smoke Alarm	Hard-wired smoke alarms with battery back-up
Telephone	Kitchen x 1
Data	TV point Living area Kitchen Bedroom 1
TV Antenna	Digital TV antenna calibrated to receive local free-to-air TV signal
Free-to-air TV Points	Living x1 Bedroom1x1
NBN	Provisions for installation of NBN hub and wired connections
Pay TV Points	Pay TV point to living room with cables bundled in roof space for future connection by purchaser
Light Fittings	Internal – LED downlights External front – LED up/down light External rear – flood light with motion detector Garage – fluorescent light Kitchen: 3 feature pendant light fittings over island bench
Exhaust Fan	Ducted, ceiling-mounted to bathroom, ensuite and laundry & powder room where no external ventilation is available
Stairwell	
Stairs	Carpet with underlay (continuation of hallway)
Balustrade	Generally 1100mm high plaster wall on to the landing with a timber handrail on one wall, or timber banisters with handrail
Garage Garage Door	Colorbond sectional garage door with remote
External	<u> </u>
Garden Taps	Two outdoor garden taps (one front, one rear)
TV Antenna	TV antenna for free-to-air TV channels
Front Porch & Balcony	External tiles
Alfresco Area	Tiled
Driveway	Concrete (non-colour)
Clothes Line	Fold-down clothes line
Letterbox	Letterbox with street number
Landscaping	Rear (basic) – turf and garden bed with planting Front (basic) – paving, garden bed with planting, turf (where applicable)

•08 •

Low maintenance, high lifestyle



This document is provided solely for the purpose of providing general information within the proposed development "CORSO" and is not intended to be used for any other purpose. The contents of this document are based on information available to and the intention of Stockland at the time of printing (May 2017) and Stockland reserves the right to make changes to the document at any time prior to exchange of contracts for sale or if this document is attached to a contract for sale then in accordance with the terms of that contract for sale. Stockland accepts no liability for any loss or damage arising from the improper use or reliance on this document or its contents.



13 52 63 stockland.com.au/altrovetownhomes

