Willowdale Display Village

Three bedrooms, two bathrooms, one dream home. Visit the Willowdale Display Village today and see your dream home come to life.

Our Partner Builders

Adenbrook Homes Allworth Homes Casaview Homes Clarendon Homes Coral Homes Eden Brae Homes Edgewater Homes Elderton Homes Fairmont Homes (NSW) Masterton Homes McDonald Jones Homes Metricon Homes New Living Homes Rawson Homes Simonds Homes Wisdom Homes

Over 30 display homes





Call 13 52 63 stockland.com.au/willowdale

Discover your new home at Willowdale

Today, over 1500 families call Willowdale home. Join an award-winning masterplanned community and benefit from the convenience of shops, parks and a future primary school within the community.





Metricon Homes Design: Salamanca Façade: Modern House Size: 283.48m²



二5 二35 2

Metricon Homes Design: Sovereign Façade: Alessi House Size: 316.56m²



Casaview Homes Design: Glenbrook Façade: Forster House Size: 232.13m²



⊨4 ≒2 ⊜2

Casaview Homes Design: Oxley 22 Façade: Nova House Size: 204.75m²





Wisdom Homes Design: Aspiration 31 Façade: Savannah (covered balcony) House Size: 285.93m²





Wisdom Homes Design: Manhattan 39 Façade: Grange House Size: 359.21m²



Adenbrook Homes Design: Saxon Façade: Taylor House Size: 215.2m²

.





Elderton Homes Design: Acacia Façade: Caldera House Size: 162.26m²



⊨ 4 ≒ 25 ₽ 2

.

Elderton Homes Design: Stratton Façade: Nova House Size: 271.63m²





New Living Homes Design: Azalea 4 Façade: Madison House Size: 212.6m²



.....



Masterton Homes Design: Synergy 29 Façade: Vibe 2 House Size: 292.19m²

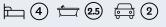


.



Masterton Homes Design: Harmony Elite Façade: Modern 2 House Size: 268.89m²





Eden Brae Homes Design: Lancaster 28 Façade: Eveleigh House Size: 260.3m²





Eden Brae Homes Design: Livingstone 22 Façade: Coolum House Size: 204.1m²



Eden Brae Homes

Design: Shefield 25 Façade: Salisbury House Size: 235.8m²



⊨ 4 ≒ 2 ₽ 2

McDonald Jones Homes Design: Havana Executive Façade: Leon House Size: 253.26m²





McDonald Jones Homes Design: Milano Four 16 Façade: Balinese Tropicana B House Size: 300.69m²





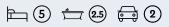
McDonald Jones Homes Design: Seaside Retreat 16 Façade: Contemporary House Size: 301.77m²



⊨ 4 ≒ 2 ₽ 2

Clarendon Homes Design: Hayward 24 Façade: Kingsley House Size: 218.1m²





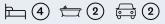
Clarendon Homes Design: Paddington 29 Façade: Prominent House Size: 269.4m²





Clarendon Homes Design: Sheridan 36 Façade: Oxford House Size: 329.3m²





Coral Homes Design: Santorini 26 Façade: Cooloola Portico House Size: 243.59m²



⊨3 ≒2 ⊜2

Coral Homes Design: Noosa 25 MKII Façade: St Kilda House Size: 234.21m²



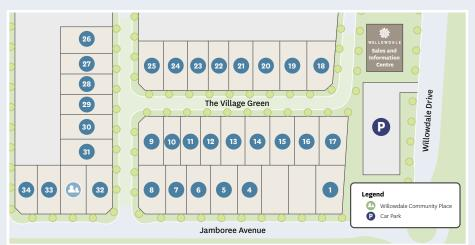


Allworth Homes Design: Trenton Façade: Vista House Size: 254.48m²



⊨ 4 ≒ 2 ⊜ 2

Allworth Homes Design: Avalon Façade: Infiniti House Size: 229.73m²





Fairmont Homes (NSW) Design: Catalina 32 Façade: Allure House Size: 296.59m²



Fairmont Homes (NSW) Design: Hampton 23 Façade: Empire House Size: 215.74m²





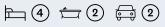
Fairmont Homes (NSW) Design: Carmel 27 Façade: Dynasty House Size: 248.77m²





Edgewater Homes Design: Brandon Façade: Eden House Size: 303.79m²





Edgewater Homes Design: Bradbury Q2 Façade: Albany House Size: 250.84m² 

Simonds Homes Design: Woodbridge Façade: Oakland House Size: 301.1m²





Rawson Homes Design: Harrington 28 Façade: Vogue House Size: 264.34m²

.

Be inspired by the latest trends of the display homes at Willowdale.





Willowdale Display Village

Willowdale Drive Denham Court 2565 P: 13 52 63 stockland.com.au/willowdale Over 30 display <u>hom</u>es

The information in this brochure is provided as a guide only. All diagrams, photographs and illustrations are for illustrative purposes only. All diagrams, photographs, illustrations, statements and information are based on information available to Stockland at the time of printing (March 2019) and are subject to change without notice. No diagram, photograph, illustration, statement or information amounts to a legally binding obligation on or warranty by Stockland and Stockland accepts no liability for any loss or damage suffered by any person who relies on them either wholly or in part.





Call 13 52 63 stockland.com.au/willowdale