

The Cloverton Display Village features 21 inspiring homes from 11 of Melbourne's best builders



Cloverton










<u>+</u> 4 <u>+</u> 2 <u>+</u> 2

<u></u> 5 = 3 = 2

Porter Davis Eastleigh 25 - Albany Façade 14m x 32m (448m²)







Boutique



Marseille 28 - Contempo Façade 16m x 28m (448m²)











4 = 2 = 2 **Homebuyers Centre** Onyx 22 - Urban Façade 12.5m x 28m (350m²)







Saffire 25 MK2 - Lumi Façade

ABC Homes

14m x 28m (392m²)



Homebuyers Centre

14m x 28m (392m²)

Willow 25 - Luxe Façade





Home Group Charlotte 22 - Contemporary Façade 12.5m x 28m (350m²)



4 = 2 = 2

Home Group Oxford 22 - Contemporary Façade 14m x 28m (392m²)



Mimosa Homes Churchill 220 - Ella 12.5 Façade

12.5m x 28m (350m²)

13



Mimosa Saba 250 - Streeton Façade 14m x 28m (501m²)



12 Bentley Arizona 245 - Chelsea Façade 10.5m x 32m (511m²)



Bentley Atlanta 320 MK2 - Montana Façade 16m x 32m (512m²)



14 8 Homes s.TWO.1 - S3 Façade 12.5m x 32m (400m²)




8 Homes s-SEVEN.1 - P13 Façade 16m x 32m (512m²)

































Simonds

Bulbarin 27_250 - Davey Façade 14m x 32m (448m²)



17

Hann 35_329 - Davey Façade 14m x 32m (448m²)

Carlisle - Astoria Grand 45 - Esperance Hebel Façade

16m x 32m (512m²)





Carlisle



Portland 25 - Sierra Façade

14m x 32m (448m²)







<u>+</u> 4 <u>+</u> 2 <u>+</u> 2





20




Metricon Langdon 28 - Mirage Façade 16m x 32m (512m²)











Glendale 45A - Princeton Façade 14m x 32m (448m²)

Making the most of your display home visit



Home and land packages are a great way of getting a complete new home solution, so ask your Stockland Sales Professional about a package deal for your chosen home.

Enjoy it

Take a moment to reflect on your visit or release any built-up energy if the kids are in tow. Remember to enjoy your visit and get excited about the process of shopping for a brand new home!

Use it

Each display home has an experienced building representative on hand to explain anything you need to know and answer your questions. Take a business card and follow up any queries you might have after your visit.

Remember it

Take notes while you're at the display village to reflect on once you leave – these could also be invaluable when it comes time to discuss ways to personalise your home with your builder. During your visit, try to picture yourself actually living in the home.

Revisit it

Be sure to take the time to give each home the attention it deserves. If your time is limited or the kids are losing interest, it is wise to make a second visit rather than rush through your inspection.



The four steps to building

Step 1

Choosing the right finance option

With over 65 years' experience, Stockland understands what is involved with buying land and building a home. Seeking independent financial advice is the first step to understanding what the right type of loan is to suit your situation. It's important to be clear about what you can comfortably afford.

Be sure to consider how your circumstances could change over time, such as starting a family or changing jobs. Consider including a financial buffer so you're not overstretched and can concentrate on simply enjoying your new home.

Step 2

Choosing the right community for you

Choosing the right community will ensure future happiness once your home is completed. Cloverton is a vibrant community 38 kilometres north of the Melbourne CBD where you and your family can enjoy the best of all worlds. Close to nature and the nearby amenities of Craigieburn, this residential community will set a new standard for location, choice and services in this highly sought after region.

Step 3

Choosing your land

After deciding that Cloverton is the right place for you, the next step is to determine the land options. Cloverton offers a variety of lot sizes to suit everyone's needs. By dropping by our Sales Office near the Display Village you will be able to see what we have on offer, or call or email our sales team.

Step 4

Choosing the design of your home

The final step is to decide on the exact home design that suits your needs. Living in a home that reflects your individual style will make your life more enjoyable. When building a new home, it's important to consider what options are going to be affordable, functional and pleasant for you and your family.

Selecting a design that makes the best use of your chosen block and its unique site and environmental factors will have a huge impact on the comfort and quality of living in your new home.

Visit another quality Stockland Display Village

The Cloverton Display Village in Kalkallo is a stunning showcase of 21 designs from some of Victoria's most awarded builders. The village has a wide range of contemporary and affordable homes plus exciting new trends in interior design.


Each home is designed to suit today's lifestyles and includes the latest in energy and water efficient features that will save you money.











PORTER DAVIS













Cloverton Display Village 21 Display Homes

Design Way, Kalkallo, VIC 3064 Book your appointment

Ph: 13 52 63 stockland.com.au/cloverton

Dwyer Street Cafe

Serving breakfast, lunch and coffee.

Open daily at the Cloverton Sales & Information Centre.



